## Point Source LED



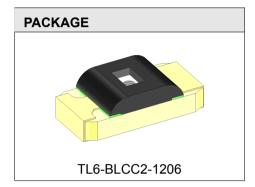
Rev A2, Page 1/6

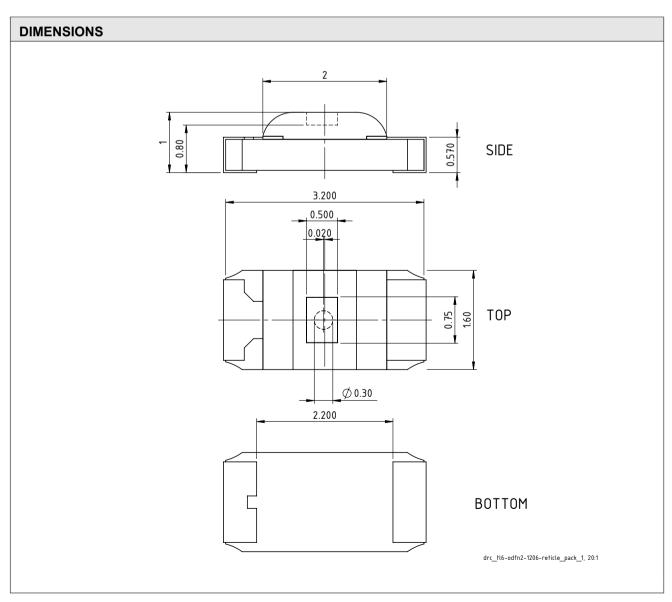
#### **FEATURES**

- ♦ Point Source LED
- ♦ High brightness Ultra Red LED
- ♦ Glass cover
- ♦ High temperature range -40 to 125 °C
- ♦ SMD 1206 LED Package

### **APPLICATIONS**

- Illumination for high resolution optical encoders, PSDs and optical line-scanners
- ♦ Modulated light barriers





Copyright © 2015 iC-Haus http://www.ichaus.com

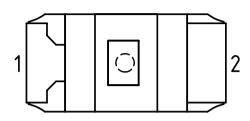
Point Source LED



Rev A2, Page 2/6

### **PACKAGING INFORMATION**

#### **PIN CONFIGURATION TL6 BLCC2 1206**



# PIN FUNCTIONS No. Name Function

1 A Anode 2 C Cathode

### **ABSOLUTE MAXIMUM RATINGS**

Beyond these values damage may occur (Ta = 25 °C, unless otherwise noted)

Item	Symbol	Parameter	Conditions			Unit
No.				Min.	Max.	
G001	IF	Forward current (DC)			50	mA
G002	IFSM	Surge forward current	$tp \le 10  \mu s$		1000	mA
G003	VR	Reverse voltage			5	V
G004	Р	Power dissipation	Case temperature 25 °C		150	mW

## Point Source LED



Rev A2, Page 3/6

### THERMAL DATA

Item	Symbol	Parameter	Conditions				Unit
No.				Min.	Тур.	Max.	
T01	Та	Operating Ambient Temperature Range		-40		125	°C
T02	Ts	Storage Temperature Range		-40		125	°C
T03	Tpk	<b>3 p</b>	Convection reflow: tpk < 20 s, MSL 3 (168 h floor live at 30 °C and 60 % RH); Please refer to customer information file No. 7 for details. Not recommended for vapor phase soldering.			260	°C
T04	Rthja	Thermal resistance junction to ambient			750		K/W

### **ELECTRICAL CHARACTERISTICS**

Ta = 25 °C, unless otherwise noted

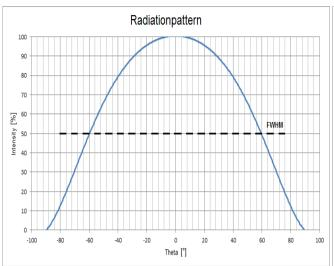
ltem	Symbol	bol Parameter	Conditions				Unit
No.				Min.	Тур.	Max.	
Electrical and Optical Characteristics							
001	VF	Forward Voltage	IF = 50 mA		1.8	2.6	V
002	VR	Reverse Voltage	IR = 5 μA	5			V
003	$\phi_{e}$	Radiant Power	IF = 50 mA, 300 μm point source		4.5		mW
004	$TK(\phi_e)$	Temperature Coefficient of Radiant Power	IF = 20 mA, Tj = 25125 °C		-0.6		%/K
005	$\lambda_{p}$	Peak Wavelength	IF = 20 mA		640		nm
006	$\Delta \lambda$	Spectral Half Width	IF = 20 mA		30		nm

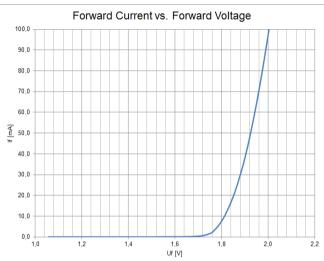
Point Source LED

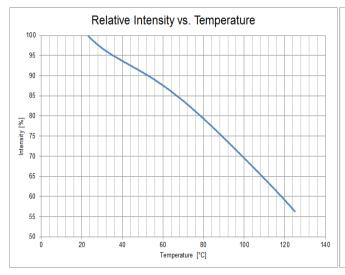


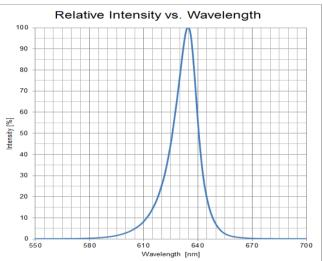
Rev A2, Page 4/6

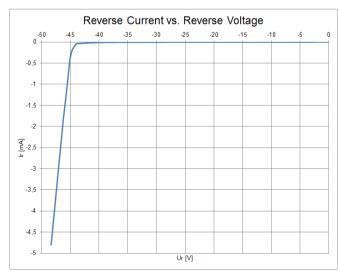
### **DIAGRAMS**

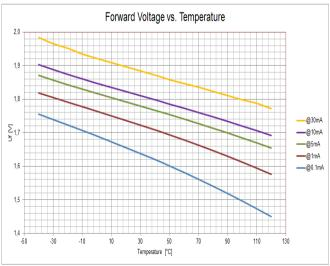












### Point Source LED



Rev A2, Page 5/6

#### **SAFETY ADVICES**

Depending on the mode of operation, these devices emit highly concentrated visible red light which can be hazardous to the human eye. Products which incorporate these devices have to follow the safety precautions given in IEC 60825-1 and IEC 62471.

#### **HANDLING ADVICES**

Because of the specific housing materials and geometries used, these LED devices are sensitive to rough handling or assembly and can thus be easily damaged

or may fail in regard to their electro-optical operation. Excessive mechanical stress or load on the glass surface must be avoided.

#### **DESIGN REVIEW: Notes on chip characteristics**

iC-T	iC-TL6					
No.	Chip Design	Function, Parameter/Code	Description and Application Hints			
1	iC-TL6	initial chip release				

Table 4: Notes on chip functions regarding iC-TL6

iC-Haus expressly reserves the right to change its products and/or specifications. An info letter gives details as to any amendments and additions made to the relevant current specifications on our internet website www.ichaus.com/infoletter; this letter is generated automatically and shall be sent to registered users by

Copying - even as an excerpt - is only permitted with iC-Haus' approval in writing and precise reference to source.

iC-Haus does not warrant the accuracy, completeness or timeliness of the specification and does not assume liability for any errors or omissions in these materials.

The data specified is intended solely for the purpose of product description. No representations or warranties, either express or implied, of merchantability, fitness for a particular purpose or of any other nature are made hereunder with respect to information/specification or the products to which information refers and no guarantee with respect to compliance to the intended use is given. In particular, this also applies to the stated possible applications or areas of applications of the product.

iC-Haus products are not designed for and must not be used in connection with any applications where the failure of such products would reasonably be expected to result in significant personal injury or death (Safety-Critical Applications) without iC-Haus' specific written consent. Safety-Critical Applications include, without limitation, life support devices and systems. iC-Haus products are not designed nor intended for use in military or aerospace applications or environments or in automotive applications unless specifically designated for such use by iC-Haus.

iC-Haus conveys no patent, copyright, mask work right or other trade mark right to this product. iC-Haus assumes no liability for any patent and/or other trade mark rights of a third party resulting from processing or handling of the product and/or any other use of the product.

## Point Source LED



Rev A2, Page 6/6

#### **ORDERING INFORMATION**

Туре	Package	Options	Order Designation
iC-TL6	BLCC2 1206 RoHS compliant	Standard reticle TL6 1R	iC-TL6 BLCC2 1206 TL6_1R

Please send your purchase orders to our order handling team:

Fax: +49 (0) 61 35 - 92 92 - 692 E-Mail: dispo@ichaus.com

For technical support please contact:

iC-Haus GmbH Tel.: +49 (0) 61 35 - 92 92 - 0
Am Kuemmerling 18 Fax: +49 (0) 61 35 - 92 92 - 192
D-55294 Bodenheim Web: http://www.ichaus.com
GERMANY E-Mail: sales@ichaus.com

Appointed local distributors: http://www.ichaus.com/sales\_partners

Distribution in Germany:

iC-TL6 = C4L-CL300HRE

Chips 4 Light GmbH

Tel.: +49 (0) 94 04 - 9 63 68 - 70

Nürnberger Straße 13 a

Fax: +49 (0) 94 04 - 9 63 68 - 76

Web: www.chips4light.com

GERMANY

E-Mail: info@chips4light.com