QDLASER

QLD1161-2030/8030 series

1120/1180 nm DFB Laser Butterfly Package

Preliminary

C00108-02 August 2015



1. DESCRIPTION

The QLD1161-2030/8030 series are 1120/1180-nm distributed feedback (DFB) lasers for use in scientific and industrial applications. The laser is assembled into a 14-pin butterfly package with an optical isolator, a monitor PD and a thermo-electric cooler.

2. FEATURES

- Single longitudinal mode operation at 1120 or 1180 nm
- Fiber-pigtailed 14-pin butterfly package with a TEC
- Optical isolator integration
- Polarization maintaining fiber integration
- Two types of pigtailed fiber diameter are available: 900 μm or 250 μm

3. APPLICATIONS

- Seed source for SHG
- Sensing

4. ABSOLUTE MAXIMUM RATINGS

PARAMETER	SYMBOL	RATING	UNIT
Optical Output power	P_{f}	50	mW
LD Forward Current	I_{F}	250	mA
LD Reverse Voltage	V_{RLD}	2	V
TEC Drive Current	I_{TEC}	2	A
TEC Drive Voltage	V_{TEC}	4.3	V
Operation Temperature	T_{c}	0 to 60	°C
Storage Temperature	$T_{ m stg}$	-40 to 85	°C
Lead Soldering Temperature (5 s)	$T_{\rm sld}$	230	°C



Ohmstrasse 4, 85716 Unterschleissheim, Germany www.imm-photonics.de sales@imm-photonics.de Tel.: +49 89 / 3214120



5. OPTICAL AND ELECTRICAL CHARACTERISTICS

 $(T_{LD} = 25^{\circ}C, \text{ unless otherwise specified})$

(TED 20 0, unrespondent vise specified)							
PARAN	METER	SYMBOL	TEST CONDITION	MIN	TYP	MAX	UNIT
Peak Wavelength	QLD1161-2030	λ_{p}	CW, P _f =30 mW	1115*	1120	1125*	nm
	QLD1161-8030			1175*	1180	1185*	
Temperature Coef	ficient of λ _p	$d\lambda_p/dT$	CW	-	0.08	-	nm/K
Current Coefficien	t of λ_p	$d\lambda_p/dI$	CW	-	0.01	-	nm/mA
Fiber Output Power	er	P_{f}	CW	30	-	-	mW
Threshold Current		I_{th}	CW	-	30	-	mA
Operation Current		I_{op}	CW, $P_f = 30 \text{ mW}$	-	150	200	mA
Operation Voltage		V_{op}	$CW, P_f = 30 \text{ mW}$	-	1.7	2.0	V
Sidemode Suppres	sion Ratio	SMSR	$CW, P_f = 30 \text{ mW}$	-	40	-	dB
Polarization Extinction Ratio		PER	CW, P _f =30 mW	15	20		dB
Monitor PD Current		Im	$CW, P_f = 30 \text{ mW}$	50	100	1000	μΑ
Thermistor Resista	ince	Rth	$T_{LD} = 25^{\circ}C, B=3900 K$	9.5	10	10.5	kΩ
*D111							

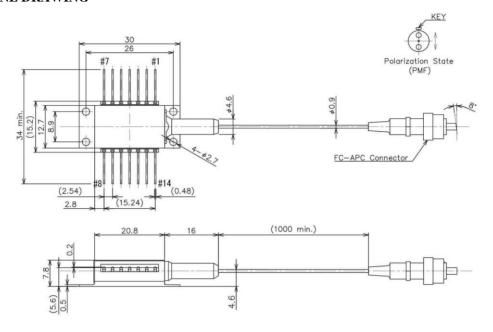
^{*}Peak wavelength tolerance of +/- 2nm is available as an option.

6. PRODUCT PART NUMBER

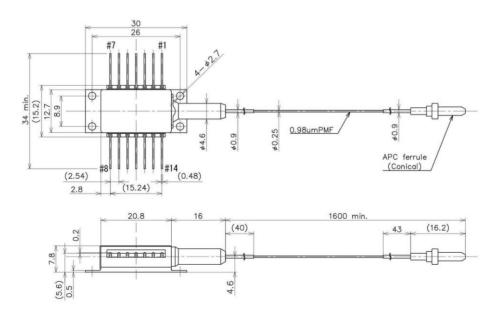
Part Number	Peak Wavelength	Output Power	Fiber Diameter	Connector
QLD1161-2030	1120		900 μm	FC/APC
QLD1161-2030-11	1120 nm	30 mW	250 μm	Ferrule
QLD1161-8030	1100	30 III W	900 μm	FC/APC
QLD1161-8030-11	1180 nm		250 μm	Ferrule



7. OUTLINE DRAWING



(a) 900 µm fiber diameter and FC/APC connector type

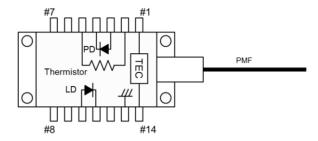


(b) 250 µm fiber diameter and ferrule type



8. PIN CONFIGURATION

No.	Description	No.	Description
1	TEC (+)	8	NC
2	Thermistor	9	NC
3	PD Anode	10	Laser Anode
4	PD Cathode	11	Laser Cathode
5	Thermistor	12	NC
6	NC	13	Case Ground
7	NC	14	TEC (-)
	1 2 3 4 5 6	1 TEC (+) 2 Thermistor 3 PD Anode 4 PD Cathode 5 Thermistor 6 NC	1 TEC (+) 8 2 Thermistor 9 3 PD Anode 10 4 PD Cathode 11 5 Thermistor 12 6 NC 13



9. NOTICE

• Safety Information

This product is classified as Class 3B laser product, and complies with 21 CFR Part 1040.10. Please do not take a look at laser lighting in operations since laser devices may cause troubles to human eyes.

Please do not eat, burn, break and make chemical process of the products since they contain GaAs material.

· Handling products

Semiconductor lasers are easily damaged by external stress such as excess temperature and ESD.

Please pay attention to handling products, and use within range of maximum ratings.

QD Laser takes no responsibility for any failure or unusual operation resulting from improper handling, or unusual physical or electrical stress.

RoHS

This product conforms to RoHS compliance related EU Directive 2011/65/EU.



Distributed by Imm photonics

Ohmstrasse 4, 85716 Unterschleissheim, Germany

www.imm-photonics.de sales@imm-photonics.de Tel.: +49 89 / 3214120

QD Laser, Inc.

Contact: info@qdlaser.com http://www.qdlaser.com

Copyright 2013-2015 All Rights Reserved by QD Laser, Inc.

 $Keihin\ Bldg.\ 1F\ 1-1\ Minamiwatarida-cho,\ Kawasaki-ku,\ Kawasaki,\ Kanagawa\ Zip\ 210-0855\ Japan$

All company or product names mentioned herein are trademarks or registered trademarks of their respective owners. Information provided in this data sheet is accurate at time of publication and is subject to change without advance notice.