# **QDL**ASER

## QLD1061-5330 series

1053 nm DFB Laser Butterfly Package

# **Preliminary**

C00044-05 August 2015



## 1. DESCRIPTION

The QLD1061-5330 series is a 1053-nm distributed feedback (DFB) laser for use in seeder for fiber lasers and sensing applications. The laser is assembled into a 14-pin butterfly package with an optical isolator, a monitor PD and a thermo-electric cooler.

#### 2. FEATURES

- Single longitudinal mode operation at 1053 nm
- Fiber-pigtailed 14-pin butterfly package with a TEC
- Optical isolator integration
- Polarization maintaining fiber integration
- CW/Pulse operation

## 3. APPLICATIONS

- Seed laser for fiber lasers
- Sensing

### 4. ABSOLUTE MAXIMUM RATINGS

| PARAMETER                        | SYMBOL           | RATING    | UNIT |
|----------------------------------|------------------|-----------|------|
| Optical Output power             | $P_{\mathrm{f}}$ | 50        | mW   |
| LD Forward Current               | $I_{\mathrm{F}}$ | 250       | mA   |
| LD Reverse Voltage               | $V_{RLD}$        | 2         | V    |
| TEC Drive Current                | $I_{TEC}$        | 2         | A    |
| TEC Drive Voltage                | V <sub>TEC</sub> | 4.3       | V    |
| Operation Temperature            | $T_{c}$          | 0 to 60   | °C   |
| Storage Temperature              | $T_{stg}$        | -40 to 85 | °C   |
| Lead Soldering Temperature (5 s) | $T_{\rm sld}$    | 230       | °C   |



Ohmstrasse 4, 85716 Unterschleissheim, Germany

www.imm-photonics.de sales@imm-photonics.de Tel.: +49 89 / 3214120

QLD1061-5330 series C00044-05

## 5. OPTICAL AND ELECTRICAL CHARACTERISTICS

 $(T_{LD} = 25^{\circ}C, \text{ unless otherwise specified})$ 

| (-LD == +,             |  |   |   |   | · · · · · · · · · · · · · · · · · · ·                 |
|------------------------|--|---|---|---|---|
| SYMBOL                 | TEST CONDITION   | MIN   | TYP   | MAX   | UNIT  |
| $\lambda_{\mathrm{p}}$ | CW, P <sub>f</sub> =30 mW  | 1048*   | 1053  | 1058*   | nm  |
| $d\lambda_p/dT$        | CW   | ı   | 0.08  | -   | nm/K  |
| $d\lambda_p/dI$        | CW   | ı   | 0.008   | -   | nm/mA   |
| $P_{\rm f}$            | CW   | 30  | 1   | -   | mW  |
| $I_{th}$               | CW   | ı   | 20  | -   | mA  |
| $I_{op}$               | $CW, P_f = 30 \text{ mW}$  | ı   | 150   | 200   | mA  |
| $V_{op}$               | $CW, P_f = 30 \text{ mW}$  | ı   | 1.7   | 2.0   | V   |
| SMSR                   | $CW, P_f = 30 \text{ mW}$  | ı   | 40  | -   | dB  |
| PER                    | CW, $P_f = 30 \text{ mW}$  | 15  | 20  |   | dB  |
| Im                     | CW, $P_f = 30 \text{ mW}$  | 50  | 100   | 500   | μΑ  |
| Rth                    | $T_{LD} = 25^{\circ}C, B=3900 \text{ K}$   | 9.5   | 10  | 10.5  | kΩ  |
|                        | $\begin{array}{c} \lambda_p \\ d\lambda_p/dT \\ d\lambda_p/dI \\ P_f \\ I_{th} \\ I_{op} \\ V_{op} \\ SMSR \\ PER \\ Im \end{array}$ | $\begin{array}{c ccccccccccccccccccccccccccccccccccc$ | $\begin{array}{c ccccccccccccccccccccccccccccccccccc$ | $\begin{array}{c ccccccccccccccccccccccccccccccccccc$ | $\begin{array}{c ccccccccccccccccccccccccccccccccccc$ |

<sup>\*</sup>Peak wavelength torelance of +/- 1nm is available as an option.

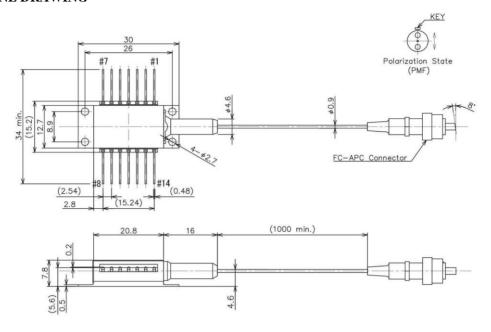
## 6. PRODUCT PART NUMBER

| Part Number     | Fiber Type               | Fiber Diameter | Connector |
|-----------------|--------------------------|----------------|-----------|
| QLD1061-5330    | Polarization maintaining | 900 μm         | FC/APC    |
| QLD1061-5330-11 | fiber                    | 250 μm         | Ferrule   |

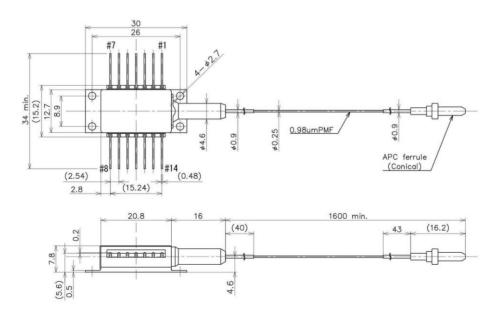


QLD1061-5330 series C00044-05

## 7. OUTLINE DRAWING



(a) 900 µm fiber diameter and FC/APC connector type (QLD1061-5330)

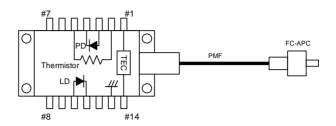


(b)  $250 \mu m$  fiber diameter and ferrule type (QLD1061-5330-11)

QLD1061-5330 series C00044-05

#### 8. PIN CONFIGURATION

| No. | Description | No. | Description   |
|-----|-------------|-----|---------------|
| 1   | TEC (+)     | 8   | NC            |
| 2   | Thermistor  | 9   | NC            |
| 3   | PD Anode    | 10  | Laser Anode   |
| 4   | PD Cathode  | 11  | Laser Cathode |
| 5   | Thermistor  | 12  | NC            |
| 6   | NC          | 13  | Case Ground   |
| 7   | NC          | 14  | TEC (-)       |



#### 9. NOTICE

#### • Safety Information

This product is classified as Class 3B laser product, and complies with 21 CFR Part 1040.10. Please do not take a look at laser lighting in operations since laser devices may cause troubles to human eyes. Please do not eat, burn, break and make chemical process of the products since they contain GaAs material.

## · Handling products

Semiconductor lasers are easily damaged by external stress such as excess temperature and ESD.

Please pay attention to handling products, and use within range of maximum ratings.

QD Laser takes no responsibility for any failure or unusual operation resulting from improper handling, or unusual physical or electrical stress.

### RoHS

This product conforms to RoHS compliance related EU Directive 2011/65/EU.





Ohmstrasse 4, 85716 Unterschleissheim, Germany www.imm-photonics.de sales@imm-photonics.de Tel.: +49 89 / 3214120

QD Laser, Inc.

Contact: info@qdlaser.com http://www.qdlaser.com

Copyright 2010-2015 All Rights Reserved by QD Laser, Inc.

Keihin Bldg. 1F 1-1 Minamiwatarida-cho, Kawasaki-ku, Kawasaki, Kanagawa Zip 210-0855 Japan

All company or product names mentioned herein are trademarks or registered trademarks of their respective owners. Information provided in this data sheet is accurate at time of publication and is subject to change without advance notice.